

and

Human Papillomavirus

# Rights

С

# Preface

## Preface to the third edition

Since the first edition of the HPV Information Centre, GLOBOCAN, one of the landmark products of the International Agency for Research on Cancer (IARC), serves as the reference source of cancer statistics. GLOBOCAN is a resource that provides on a regular basis the most accurate assessment of global cancer burden in the world. On June 1st 2010, the new edition of GLOBOCAN, GLOBOCAN 2008, was launched and new cancer estimates for 2008 are currently available.

This third edition of the HPV Information Centre incorporates the new burden estimates for all HPVrelated cancers. In addition to the publicly available GLOBOCAN 2008, IARC has kindly provided the HPV Information Centre with age-specific estimates for HPV-related cancers which are also presented in this report.

## Preface to the second edition

Human papillomavirus (HPV) infection is now a well-established cause of cervical cancer and there

## Contents

Ех	xecutive summary	iv
1	Introduction	2
2	Demographic and socioeconomic factors	4
3	Burden of HPV related cancers   3.1 Cervical cancer   3.1.1 Incidence   3.1.2 Mortality   3.1.3 Comparison of incidence and mortality   3.2 Anogenital cancers other than the cervix   3.2.1 Anal cancer   3.2.2 Vulvar cancer   3.2.3 Vaginal cancer   3.2.4 Penile cancer	8 8 15 22 23 23 23 23 23 23
	3.3 Head and neck cancers	23
4	<ul><li>HPV related statistics</li><li>4.1 HPV burden in women with normal cytology, precancerous cervical lesions or invasive</li></ul>	25
	cervical cancer	25 26

# List of Figures

1	World's geographical regions .					
---	--------------------------------	--	--	--	--	--

# List of Tables

1	Key statistics in the World																																											iv
---	-----------------------------	--	--	--	--	--	--	--	--	--	--	--	--	--	--	--	--	--	--	--	--	--	--	--	--	--	--	--	--	--	--	--	--	--	--	--	--	--	--	--	--	--	--	----

## 1 Introduction

Figure 1: World's geographical regions



The WHO/ICO Information Centre on HPV and Cervical Cancer (HPV Information Centre) aims to compile and centralize updated data and statistics on human papillomavirus (HPV) and HPV-related

sis such as the use of smoking, parity, oral contraceptive use and co-infection with HIV.

**Section 6** presents sexual and reproductive behaviour indicators that may be used as proxy measures of risk for HPV infection and anogenital cancers.

**Section 7** presents preventive strategies that include basic characteristics and performance of cervical cancer screening status, status of HPV vaccine licensure introduction, and recommendations in national immunization programs and the prevalence of male circumcision and condom use.

Figure 3: Estimated population trends of four selected age groups in the World compared to developing and developed regions in

Indicator	Male	Female	Total
Population in 1000s <sup>1</sup>	3282865 <sup>a</sup>	3229412 <sup>a</sup>	6512276 <sup>a</sup>
Population growth rate (%) <sup>1</sup>	-	-	1.18 <sup>b</sup>
Median age (years) <sup>1</sup>	-	-	27.9 <sup>a</sup>
Population living in urban areas (%) <sup>2</sup>	-	-	50 <sup>c</sup>
Crude birth rate (births per 1000 population) <sup>1</sup>	-	-	20.3 <sup>b</sup>
Crude death rate (deaths per 1000 population) <sup>1</sup>	-	-	8.5 <sup>b</sup>

Table 3: Sociodemographic indicators in the World

#### 3 BURDEN OF HPV RELATED CANCERS

# Figure 7: Incidence of cervical cancer compared to other cancers in the World using crude and age-standardized rates (ASR) and by age

Data sources:			

IARC, Globocan 2008. Age-specific data from GLOBOCAN 2008 were obtained from IARC, personal communication.

#### 3 BURDEN OF HPV RELATED CANCERS

#### 3 BURDEN OF HPV RELATED CANCERS

## 3.1.2 Mortality

Table 5: Mortality of cervical cancer by regions and sub-regions in the World

#### 3 BURDEN OF HPV RELATED CANCERS

# Figure 15: Ranking of cervical cancer to others cancers among all women and women ages 15-44 years according to mortality rates

years according to mortality rates
All women
Women ages 15-44 years
hest incidence rate rank 1st. Ranking is based on crude mortality rates (actual number of cervical cancer deaths) in the country/region. Ranking using ASR may differ.

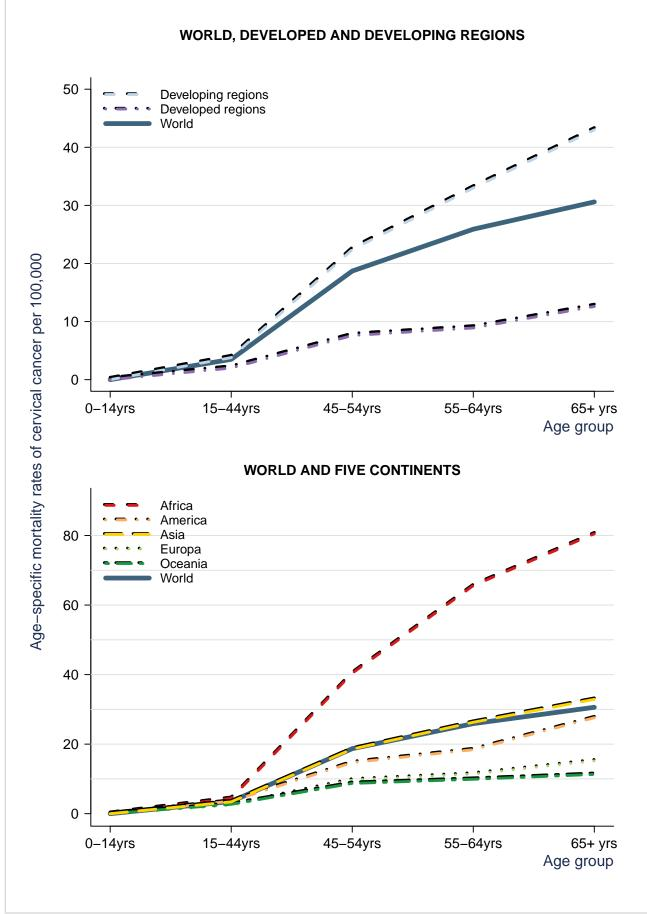
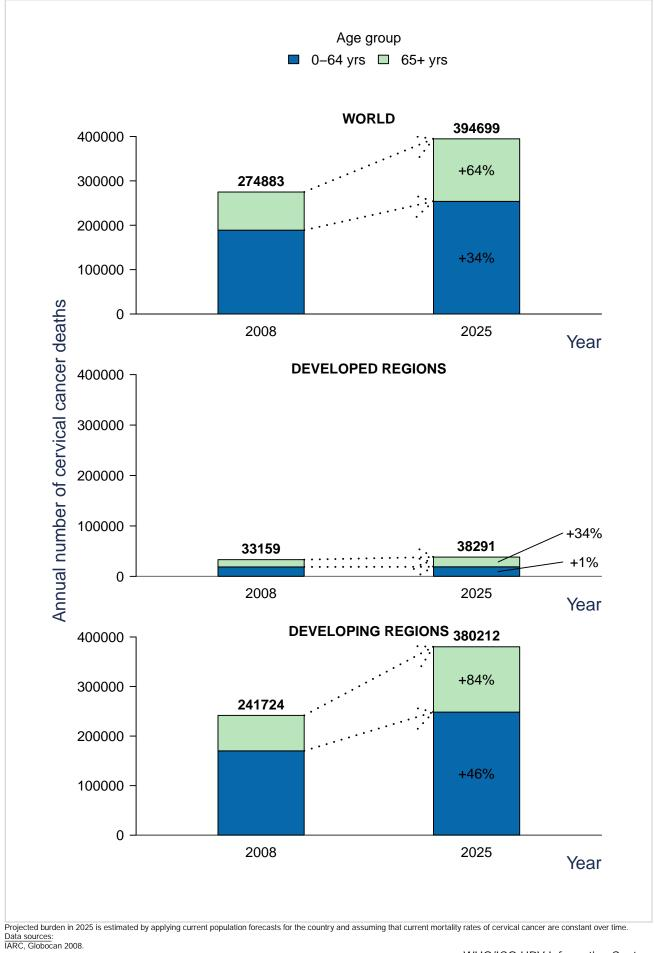
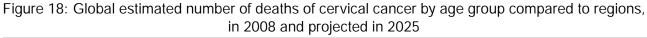


Figure 16: World age-specific mortality of cervical cancer in the World compared to developed and developing regions and five continents





- 21 -

## 3.1.3 Comparison of incidence and mortality

Figure 19: Global age-specific incidence and mortality rates of cervical cancer compared to developing and developed regions

Rates per 100,000 women per year. <u>Data sources:</u> IARC, Globocan 2008. Age-specific data from GLOBOCAN 2008 were obtained from IARC, personal communication. For specific estimation methodology refer to http://globocan.iarc.fr/DataSource\_and\_methods.asp.

## 3.2 Anogenital cancers other than the cervix

Data on the role of HPV in anogenital cancers other than the cervix are limited, but there is an increasing body of evidence strongly linking HPV DNA with cancers of the anus, vulva, vagina, and penis. Although these cancers are much less frequent compared to cancer of the cervix, their association with HPV make them potentially preventable and subject to similar preventative strategies as those for cervical cancer.

(Vaccine 2006, Vol. 24, Supl 3; Vaccine 2008, Vol. 26, Supl 10; IARC Monographs 2007, Vol. 90)

3.2.1 Anal ca

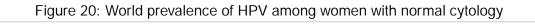
## 4.1.1 Terminology

## Cytologically normal women

No abnormal cells are observed on the surface of their cervix upon cytology.

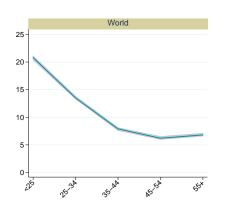
Cervical Intraepithelial Neoplasia (CIN) / Squamous Intraepithelial Lesions (SIL)

#### 4 HPV RELATED STATISTICS



Data sources: See references in Section 8.

Figure 21: Crude age-specific HPV prevalence in women with normal cytology in the World compared to developing and developed regions and filoped continents



#### 4 HPV RELATED STATISTICS

Figure 23: Ten most frequent HPV types among women with invasive cervical cancer in the World

Table 9: Type-specific HPV prevalence among invasive cervical cancer cases in the World, by histology

### 4.2 HPV burden in anogenital cancers other than cervix

Table 10: Prevalence of HPV in anogenital cancers other than the cervix

Table 11: Pooled estimate of HPV prevalence among anal cancer cases, by sex

#### 4.2.2 Vulvar cancer

#### 4 HPV RELATED STATISTICS

### 4.2.3 Vaginal cancer

Vaginal and cervical cancers share similar risk factors and it is generally accepted that both carcinomas share the same aetiology of HPV infection although there is limited evidence available. Women with vaginal cancer are more likely to have a history of other ano-genital cancers, particularly of the cervix, and these two carcinomas are frequently diagnosed simultaneously. HPV DNA is detected among 91% of invasive vaginal carcinomas and 82% of high-g 0 -rade vaginalasneoplasias (VAIN3).In a case series of vaginal cancers, HPV-16 is the most common type in at least 70% of HPV-positive carcinomas.

(Vaccine 2006, Vol. 24, Supl 3; Vaccine 2008, Vol. 26, Supl 10; IARC Monog0-raphs 2007, Vol. 90

In this section, the HPV burden among cases of vaginal cancers in the World is presented.


Table 13: Studies on HPV prevalence among cases of vaginal cancer in the World No. HPV prevalence

Study HPV detection method Histology tested % PV prevalence

# Figure 28: Ten most frequent HPV types among vaginal cancer cases in the World

### 4.2.4 Penile cancer

The geographical correlation between the incidence of penile and cervical cancers and the concordance of these two cancers among married couples suggested the common aetiology of HPV infec-



## Figure 30: Ten most frequent HPV types among penile cancer cases in the World

Selecteres in Section 8.

### 4.3 HPV burden in men

The information to date regarding penile HPV infection is primarily derived from studies that examined husb63eivinfderfdervcross-s0(ectiallev)226(studiesv)22einedl(matiiesv)22suchm-

## 5 Factors contributing to cervical cancer


HPV is a necessary cause of cervical cancer, but it is not a sufficient cause. Other cofactors are

## 6 Sexual and reproductive health behaviour indicators

Sexual intercourse is the primary route of transmission of genital HPV infection. Information about

### 7.2 HPV vaccination

Figure 37: Global HPV vaccine licensure as of March 2009



#### 7 HPV PREVENTIVE STRATEGIES

### 8 References

HPV-related statistics were gathered from specific databases created at the Institut Català d´Oncologia and the International Agency for Research on Cancer.

Systematic collection of published literature from peer-reviewed journals is stored in these databases. Data correspond to results from the following reference papers as well as updated results from continuous monitoring of the literature by the HPV Information Centre:

### Cytologically normal women

Data have been compiled by the HPV Information Centre in the Unit of Infections and Cancer at the Institut Catala d´Oncologia and have been published as a meta-analysis in:

Region/Country	Reference	
Côte d'I	La Ruche G, Int J Cancer 1998; 76: 480	¶· ¸

Region/Country	Reference	
	Baken LA, J Infect Dis 1995; 171: 429	:
	Baldwin SB, J Infect Dis 2003; 187: 1064	:
	Bell MC, Gynecol Oncol 2007; 107: 236	· 、
	Bloss JD, Hum Pathol 1991; 22: 711	- »
	Bosch FX, J Natl Cancer Inst 1995; 87: 796	1
	Brown DR, Sex Transm Dis 2002; 29: 763	
	Bryan JT, J Med Virol 2006; 78: 117	1
	Burger RA, J Natl Cancer Inst 1996; 88: 1361	1
	Burnett AF, Gynecol Oncol 1992; 47: 343	1
	Carter JJ, Cancer Res 2001; 61: 1934	» 1⁄4
	Chan JK, Br J Cancer 2003; 89: 1062	
	Chaturvedi AK, J Med Virol 2005; 75: 105	¶
	Cibas ES, Gynecol Oncol 2007; 104: 702	•

Region/Country	Reference		
	Bosch FX, J Natl Cancer Inst 1995; 87: 796	1	
	Franceschi S, Br J Cancer 2002; 86: 705		3⁄4
	Leon S, Sex Transm Dis 2009; 36: 290	¶	
	Molano M, Br J Cancer 2002; 87: 1417		
	Molano M, Br J Cancer 2002; 87: 324	¶	
	Munoz N, Int J Cancer 1992; 52: 743	1	

Region/Country	Reference		
	Yang Y-80, Gynecol Oncol 1997; 64: 59	1	
	Yang YY, J Microbiol Immunol Inf80ect 2004; 37: 282	1	
	Yeoh GP, Acta Cytol 2006; 50: 627	¶	
	Yu MY, Int J Cancer 2003; 105: 204	1	

R	egion/Country	Reference
Northern Europe	Denmark	Bryndorf T, Cytogenet Genome Res 2004; 106: 43

Giannoudis A, Int J Cancer 1999; 83: 66 Grainge MJ, Emerg Infect Dis 2005; 11: 1680	. 1
Graingo MI, Emorg Infact Dis 2005: 11: 1690	
Grainge wis, Emerg miect bis 2005, TT. 1000	¶
Herbert A, J Fam Plann Reprod Health Care 2007;	¶
171	
Herrington CS, Br J Cancer 1995; 71: 206	د
Hibbitts S, Br J Cancer 2006; 95: 226	¶
Hibbitts S, Br J Cancer 2008; 99: 1929	¶
	171 Herrington CS, Br J Cancer 1995; 71: 206 Hibbitts S, Br J Cancer 2006; 95: 226

Region/Country

Reference Franceschi S, Br J Cancer 2002; 86: 705

3⁄4

Region/Country	Reference			
	Kagie MJ, Gynecol Oncol 1997; 67: 178		»	
	Lont A, Int J Cancer 2006; 119: 1078			1/2
	Madsen BS, Int J Cancer 2008; 122: 2827		»	
	Prinsen CF, BJOG 2007; 114: 951	د		
	Reesink-Peters N, Eur J Obstet Gynecol Reprod Biol 2001; 98: 199	د .		
	Resnick RM, J Natl Cancer Inst 1990; 82: 1477			

Note to the reader rproducation, cpairignstop-15(ib)20(utior)3474(of)-346(HPV)-376(Inf)30(or)-25(mation)-365(Centre)-37(alre)-346nstrctely pohibitped witouatted ripss in Anyone who is aware of relevant published data that may not have been included in the WHO/ICO Information Centre on HPV and Cervical

Cancer is encouraged to contact the HPV Information Centre for 930(/tial)-278(contr)-15(ib)20(utions)15(.)]TJ 0 -18.929 Td [(Although)-346(eff)30(or)-40( Ilmesianstnia,thorn.

olnd (WHO))]TJ/F47 7.9701 Tf 0 -9.465 Td [Trneaa,am eau(v)25(ies)151, yorda Gcic-DoboO.

/4(holoc8(Centre)]TQ0 g 0 Q0 g 0 Q0 g 0BT/F -169.46ff 0 4-165f 042163.464 Tdcses)]TJ6F -169.46ff 237.6 -3 0.179 Tdses